Project:

Tag:

Engineer:


Contractor:

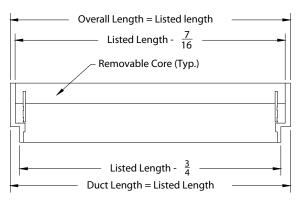



Linear Bar Grilles - Removable Core - 1/2" Centers Extruded Aluminum - Non Flanged Floor Mounting

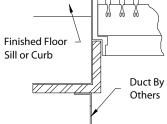
Models:	2200 F 2215 F	0° Deflection - 7/32" Bars - Floor Frame 15° Deflection - 7/32" Bars - Floor Frame
	2215 F 2230 F	30° Deflection - 7/32" Bars - Floor Frame
	2200 FP	0° Deflection - 17/64 Bars - Floor Frame - Pencil Proof
	2215 FP	15° Deflection - 17/64 Bars - Floor Frame - Pencil Proof
	2230 FP	30° Deflection - 17/64 Bars - Floor Frame - Pencil Proof

Face View (all models)









Notes: Check if provided)

Side View (all models)							
Overall Width = Listed Width - $\frac{1}{16}$	$\begin{array}{c c} & 2\frac{3}{32} \\ \hline \\ Listed \\ Width \\ \hline \\ 7\\16 \\ \hline \\ 3\\16 \\ \hline \\ 1\frac{17}{32} \\ \hline \end{array}$	Listed Width $-\frac{3}{4}$					
Model: F	1						
$\begin{array}{c} 7\\ 7\\ 32 \end{array} \xrightarrow{} \begin{array}{c} 9\\ 32 \end{array}$							
0° Deflection	15° Deflection	30° Deflection					
Model: FP $17 \rightarrow 15 - 15 - 64$ $17 \rightarrow 16 - 15 - 64$ $12 \rightarrow 12 - 12 - 12 - 12 - 12 - 12 - 12 - $		15° 30° $1\frac{3}{8}$					
0° Deflection	15° Deflection	30° Deflection					

Submittal:

2200

1. Available Finishes 2. Available Accessories 3. Available Options 4. Construction Details Standard Finish: • Widths available in 1/2" increments from 1 1/2" to 8 for Series 2200F. 01 White. Optional Finish (no extra charge): • Length available in single pieces up to 72". 04 Clear Anodized • Longer sections are available 03 Black only as separate non-connected 02 Satin Silver sections. For lengths less than 72", round up to the next listed size.

Revision: A Date: 11/201	Dimensions are in Inch	es Page: 1 of 1
---------------------------------	------------------------	-----------------