# FOUR WAY CURVED BLADE CEILING SIDEWALL SUPPLY





#### **DESCRIPTION:**

B24 : Supply type four way stamped curved blade face. Four way deflection.

#### **MATERIAL:**

Steel construction.

## **FUNCTION:**

- It is used for supply application in air ventilation systems.
- 1/2" spacing lanced face
- Multi-shutter damper
- Riveted damper
- Steel handle operator

#### **FINISHING:**

Standard white colors are RAL 9010 and RAL 9016 . Other colors are available.

#### **INSTALLATION:**

- Countersunk mounting holes.
- 2" long zip screws
- System plate spring is used if no hole is requested on the frame.

## **ACCESSORIES:**

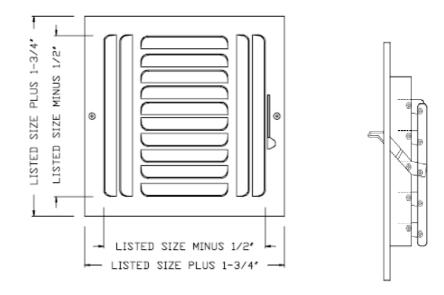
• If desired, it is possible to add a damper to adjust the amount of air to be collected.

PKD: Parallel Blade Damper

PK: Plenum Box



# STANDARD LISTED SIZES:



	Width							
Heigth	6"	8"	10"	12"	14"			
6"	х							
8"		Х						
10"			Х					
12"				х				
14"					Х			

\* Other sizes available upon request



## 4 Way Curved Blade Stamped Face Grille Performance Table:

CFM	Outlet Size	6"x 6"	8″x 8″
	Neck Velocity	200	
50	Ps	.001	
	Throw	87	
100	Neck Velocity	400	225
	Ps	.004	.001
	Throw	14 12	12 10
150	Neck Velocity	600	338
	Ps	.012	.003
	Throw	19 16	15 14
200	Neck Velocity		450
	Ps		.005
	Throw		19 16
250	Neck Velocity		563
	Ps		.008
	Throw		21 19

Performance Notes:

- Neck Velocity: The neck velocity is in feet per minute.
  Ps : Static pressure reading are in inches water gauge
- : Throw indicated are based on total number of feet of projected air when a terminal velocity of 50 feet 3. Throw per minute is reached. Values reflect side louver throw and center louver throw respectively. Throw should extend at least 75% of the distance from the face of the grille to the wall opposite the outlet. Throws are based on a 9 foot ceiling height.

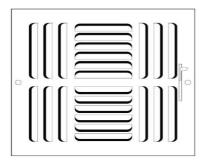
4 FOUR WAY CURVED BLADE CEILING SIDEWALL SUPPLY

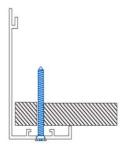


# MOUNTING DETAILS

Screw Mounting Details

- Countersunk mounting holes
- 2" long zip screws







# **ORDER CODES**

B24		28	PKD	RAL9010	VD	W 200X100		
					W: Neck Siz			
	C: Fr		: Frame Size					
		ļ						
				00: without Mounting				
22: Frame=22mm								
28: Frame=28mm						VD: Screw Mounting		
32: Frame=32mm								
						ST: Spr	ing Mounting	
000: without Damper			00: without coating					
						EL: Satir	n Aluminium	
PKD: Parallel Blade Damper			RAL: Powder Coated RAL					